Mahatma Gandhi University Results In *Mobile Application*

1.

Instructions to Download and Install Mahatma Gandhi University Mobile Application

1 Open Google **PlayStore** on your Mobile.

2 Login to Google **PlayStore** using your Gmail Id.

3 Enter "**Mahatma Gandhi University**" In the Search text box

4 Press "Go" button

5 "**Mahatma Gandhi University"** Results Application Icon will be displayed.

6 Open "**Mahatma Gandhi University"** Results Mobile App by clicking on it and install it.

1.Register	2.Year wise tabs will displayed	3.click on the tab to view the result
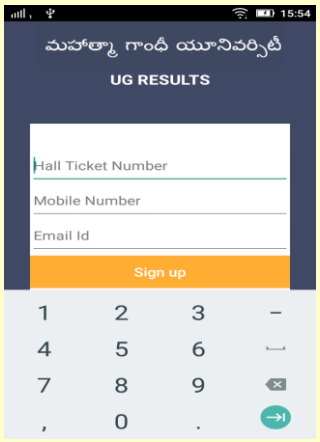	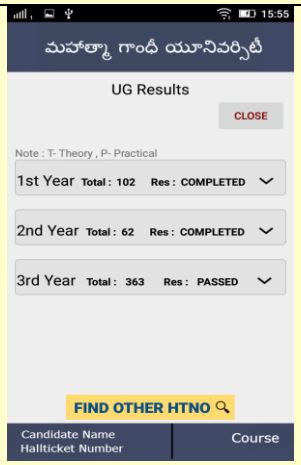	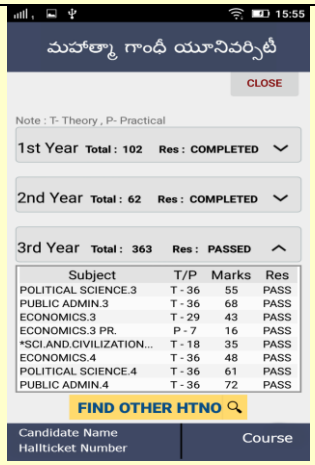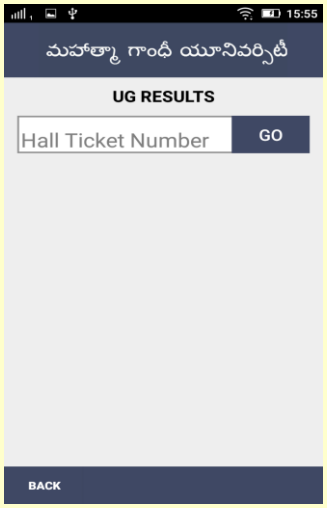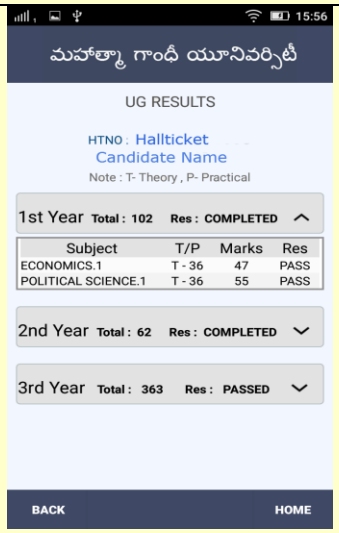
4. you can view other result by clicking "find other result"	5. Hallticket Num. and name with result tab will displayed	6.Click on the tab to View Results